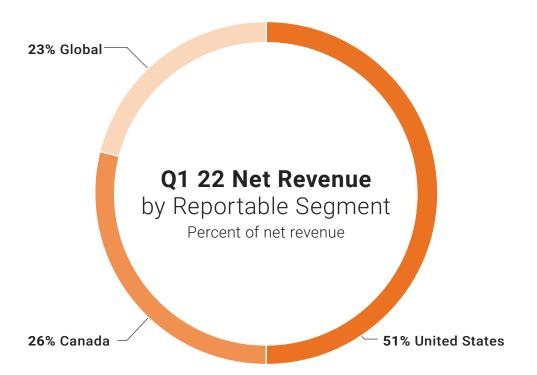




Q1 2022

# **Investor Fact Sheet**



Q1 22 Organic Net Revenue Growth by Reportable Segment

**OVERALL** 

Q1 22

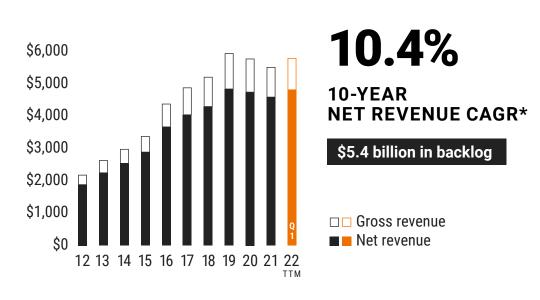
**6.4**%

CANADA	UNITED STATES	GLOBAL
Q1 22	Q1 22	Q1 22
<b>7.0</b> %	3.5%	13.4%

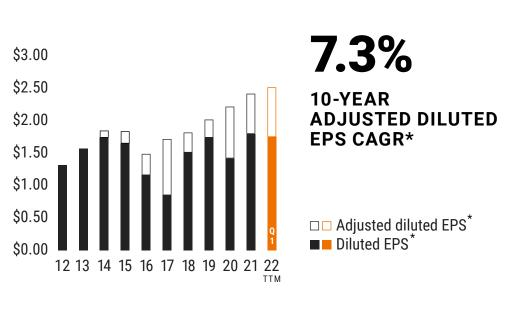


#### **Proven Track Record**

## Gross Revenue and Net Revenue millions (C\$)





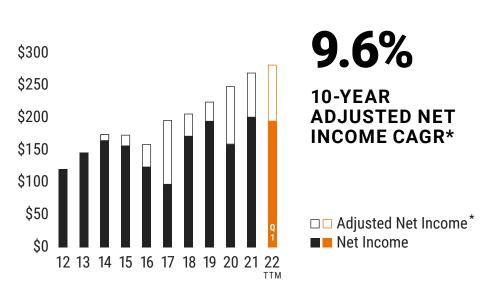


### **CAUTIONARY STATEMENTS**

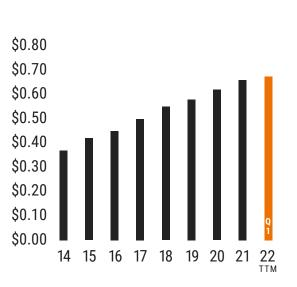
Our public communications contain non-IFRS measures and other financial measures and often include written or verbal forward-looking statements. Forward-looking statements. Non-IFRS measures and other financial measures do not have a standardized meaning under IFRS, and therefore, may not be comparable to similar measures presented by other issuers. Forwardlooking statements include disclosures regarding anticipated financial performance, possible events, conditions, or results of operations that are based on assumptions about future economic conditions or courses of action and include future-oriented financial information. By their nature, forwardlooking statements require us to make assumptions and are subject to inherent risks and uncertainties. For full details of risk factors, forward looking statements, and non-IFRS measures see our Q1 2022

Management's Discussion and Analysis.

Net Income millions (C\$)



**Dividend Growth\*** (C\$)

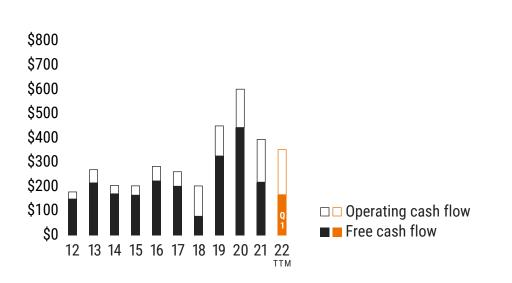


9.2% 9.25-YEAR **DIVIDEND CAGR\***  Cash Flow\* millions (C\$)

Adjusted EBITDA\* millions (C\$)

\$600

\$500



Adjusted EBITDA\*

\*Diluted EPS, adjusted diluted EPS, and dividends prior to 2014 have been restated for the 2014 stock split. 2011 diluted EPS and net income were adjusted for goodwill impairment. For EBITDA, there were no adjusted measures applied for years prior to 2015. The financial results reflect the continuing operations of the company, except for cash flow which is on a consolidated basis. Adjusted diluted EPS, adjusted EBITDA, adjusted net income, free cash flow, compound annual growth rate (CAGR), organic growth, and acquisition growth are non-IFRS and other financial measures. Additional disclosure for these non-IFRS and other financial measures is included in the Definitions of Non-IFRS and Other Financial Measures section of the Q1 2022 Management's Discussion and Analysis, available on SEDAR, EDGAR, and stantec.com.

# stantec.com/investors

To learn more, please visit

**Contact Information** 

**Investor Relations** 

ir@stantec.com